

Diego Cabezudo

9m Results Investors Presentation

NOVEMBER

2019

gigas

Disclaimer

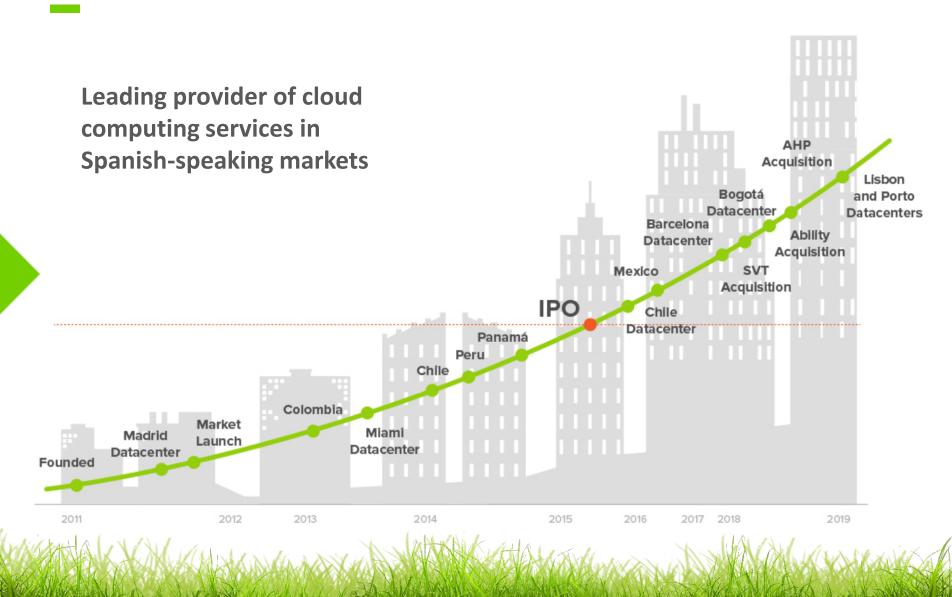
This document and the conference-call webcast (including the Q&A session) may contain forward-looking statements and information (hereinafter, the "Information") relating to GIGAS HOSTING S.A. or GIGAS GROUP (hereinafter "Gigas", the "Company" or the "Gigas Group"). This Information may include financial forecasts and estimates based on assumptions or statements regarding plans, objectives and expectations that make reference to different matters, such as the customer base and its evolution, organic growth, potential acquisitions, Company's results and other aspects related to the activity and financial situation of the Company. The Information can be identified, in some cases, through the use of words such as "forecast", "expectation", "anticipation", "projection", "estimates", "plan" or similar expressions or variations of such expressions.

The Information reflects the current view of Gigas with respect to future events, and as such, do not represent any guarantee of future certain fulfillment, and are subject to risks and uncertainties that could cause the final developments and results to materially differ from those expressed or implied by such Information. These risks and uncertainties include those identified in the documents containing more comprehensive information filed by Gigas, such as Annual Accounts or the Incorporation Memorandum (Sept. 2015).

Except as required by applicable law, Gigas does not assume any obligation to publicly update the Information to adapt it to events or circumstances taking place after the date of this presentation, including changes in the Company's strategy or any other circumstance.

This presentation and the conference-call webcast (including the Q&A session) contains non-audited financial information as prepared by Management. The information contained herein should therefore be considered as a whole and in conjunction with all the public information regarding the Company available, including any other documents released by the Company that may contain more detailed information. Neither this document nor the conference-call webcast (including the Q&A session) constitute an offer to purchase, sale or exchange any shares, a solicitation of any offer to purchase, sale or exchange of any shares, or a recommendation or advice regarding any shares.

Gigas' Timeline



Some Companies Hosted at Gigas



























verisure

















gasNatural



















ındra





NO DO









fenosa



































9M 2019 Key Highlights



Growth continues, 9M19 gross revenues up 18.9% YoY and net revenues up 20.0%



EBITDA in 9M19 double than the same period last year and reaching €1.89 million, before M&A and stock options




Cloud Datacenter customers continue to grow, reaching 776, 8.7% more than a year ago



AHP, cloud provider in Portugal, acquired in October, marking Gigas' third acquisition



Two new datacenters added to Gigas' footprint: Lisbon and Porto, both in Portugal



Revenues 9M19

- Revenues continue to grow well and expected to grow further linked to new acquisition (not impacting 9m results)
- However, revenues slightly below budget due mostly to the loss of a partner and its customers, also affecting Cloud Datacenter ARPU



EBITDA

- Slightly higher than budgeted EBITDA in the quarter, reaching €1.89M, due to cost efficiencies and synergies from last year acquisitions.
- Excluding M&A related costs and non-cash costs linked to stock options plans (increased this year due to extension of Executive Plan for an extra year), **EBITDA** in the **9M'19 would have reached €2.04M, 14.6% higher than budgeted**
- YTD Gross Margin 77.2%, better than budgeted (77.0%) for the period

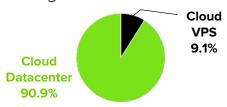


2019 YTD Results Compared to 2018 and Budget

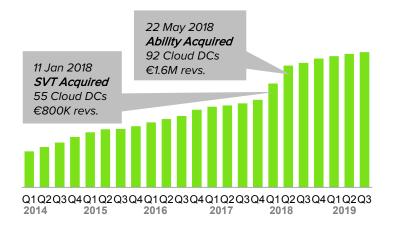
CONSOLIDATED INCOME STATEMENT	2019	2019	2019	2019		2018		2019 budget
Figures in EUR	JAN-MAR	APR-JUN	JUL-SEP	JAN-SEP	% Chg.	JAN-SEP	% Chg.	JAN-SEP
Gross sales	3,036,615	2,720,237	2,756,073	8,512,926	18.9%	7,160,321	(1.3%)	8,627,198
Accrued sales	(148,969)	132,820	191,109	174,960	468.2%	30,793	304.4%	43,267
Sales discounts and promotions	(413,529)	(374,747)	(398,302)	(1,186,578)	26.1%	(941,095)	26.1%	(940,650)
Revenue	2,474,118	2,478,310	2,548,880	7,501,308	20.0%	6,250,019	(3.0%)	7,729,814
Own R&D costs capitalised	62,714	72,686	71,753	207,153	9.7%	188,836	16.9%	177,208
Non-recurring income, grants and other	9,987	54,541	9,115	73,643	48.7%	49,534	238.0%	21,789
Cost of sales	(563,174)	(563,194)	(587,267)	(1,713,634)	26.2%	(1,357,563)	(3.5%)	(1,775,022)
Online and third-party customer acquisition costs	(16,301)	(18,051)	(17,138)	(51,490)	7.5%	(47,877)	(51.0%)	(105,002)
Datacenters and connectivity	(257,580)	(249,701)	(270,991)	(778,272)	32.3%	(588,063)	(1.8%)	(792,143)
Other supplies	(289,292)	(295,442)	(299,138)	(883,872)	22.5%	(721,623)	0.7%	(877,877)
Personnel expenses	(874,737)	(925,815)	(950,189)	(2,750,740)	16.1%	(2,368,351)	(5.1%)	(2,897,788)
Salaries and wages	(733,340)	(766,984)	(795,720)	(2,296,044)	17.5%	(1,953,936)	(4.7%)	(2,408,653)
Social security costs	(141,397)	(158,831)	(154,469)	(454,697)	9.7%	(414,415)	(7.0%)	(489,135)
Other operating expenses	(467,774)	(454,637)	(489,291)	(1,411,702)	(22.4%)	(1,818,846)	(4.3%)	(1,475,181)
External services	(426,111)	(421,824)	(446,364)	(1,294,299)	(6.8%)	(1,389,449)	(4.9%)	(1,360,332)
Professional services and other	(286,779)	(275,807)	(306,088)	(868,673)	(14.3%)	(1,013,945)	5.6%	(822,435)
Marketing and publicity	(37,564)	(46,472)	(46,331)	(130,367)	(15.7%)	(154,665)	(36.7%)	(205,886)
International expenses, except marketing	(101,768)	(99,545)	(93,946)	(295,258)	33.7%	(220,839)	(11.1%)	(332,011)
Losses, impairment and changes in trade provisions	(41,663)	(32,813)	(42,927)	(117,403)	(72.7%)	(429,397)	2.2%	(114,848)
Other income and expenses	(2,502)	(17,154)	(176)	(19,832)	2,203%	(861)		-
EBITDA	638,633	644,738	602,824	1,886,195	100.1%	942,768	5.9%	1,780,820
EBITDA margin, %	25.8%	26.0%	23.7%	25.1%	66.7%	15.1%	9.1%	23.0%
Gross margin	1,910,944	1,915,117	1,961,613	5,787,674	18.3%	4,892,456	(2.8%)	5,954,792
Gross margin %	<i>77.2%</i>	<i>77.3%</i>	77.0%	77.2%	(1.4%)	78.3%	0.2%	77.0%

Customer Figures

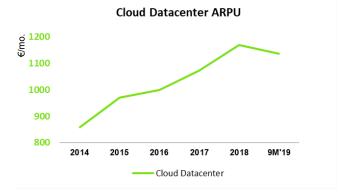
- Cloud VPS customers reached 2,930 at the end of September 2019, 313 less than a year earlier, but in line with Gigas' strategy of focusing on higher value add customers
- Cloud Datacenter, aimed at medium and large corporates, is Gigas' main product, accounting for 90.9% of gross revenues



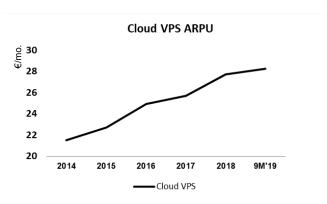
 Cloud Datacenter customers reached 776 at the end of SEP 2019 (vs 714 a year ago)



• Cloud Datacenter ARPU decreased in 9M'19 to €1,135/mo. (€1,168 in 9M'18) due mainly to the loss of a partner and its customers



 Cloud VPS ARPU continues to grow, ending 9M'19 at €28.2/mo., despite price war in that segment, as Gigas attracts higher value add customers





Inorganic Growth

 Gigas marked its third acquisition at the end of October, adding AHP, a Portuguese cloud service provider, to the Group.

- Gigas enters the growing Portuguese cloud market, adds two datacenter to its footprint and better positions itself to serve large partners with presence in both Spain and Portugal
- The acquisition adds approx. €1.1 million of revenues to Gigas and had EBITDA of €0.23 millions in 2018.
 Given the acquisition date, AHP is expected to add slightly over €200K to the consolidated revenues of the Group in 2019
- The acquisition has been funded with a mix of Gigas' own resources and bank debt and, therefore, does not entail any dilution for Gigas' shareholders.
- Gigas continues to evaluate opportunities that can add value to its shareholders and is looking for larger size acquisitions that could further accelerate its growth

Datacenter Footprint

- Two new datacenters added to the Gigas' network, inherited from the AHP acquisition: Lisbon and Porto
- Getting IT infrastructure close to the customer is key for technical and regulatory reasons
- In-country datacenter is a relevant selling point and differentiator when competing against the large cloud providers such as Amazon Web Services or Microsoft Azure
- Gigas already has infrastructure deployed in eight datacenters (Madrid -two datacenters-, Miami, Santiago de Chile, Barcelona, Bogota, Lisbon and Port)
- European Governments and Corporates are growing concerned about their data hosted with US and other foreign companies and a trend to support European providers is starting to appear*, which could potentially be very positive for Gigas and other EU providers

* Europe Is Starting to Declare Its Cloud Independence, FORTUNE OCT 2019, https://fortune.com/2019/10/30/europe-cloud-independence-gaia-x-germany-france/

2019 Budget

2019 CONSOLIDATED BUDGET					
EUR	Q1	Q2	Q3	Q4	2019b
Gross sales	2.766.364	2.885.117	2.975.718	3.205.072	11.832.270
Accrued sales	(12.3 51)	(9.292)	64.910	(28.217)	15.050
Sales discounts and promotions	(312.628)	(3 17.968)	(310.054)	(336.704)	(1.277.354)
Revenue	2.441.385	2.557.856	2.730.574	2.840.152	10.569.966
Own R&D costs capitalised	61.236	59.236	56.736	60.736	237.944
Non-recurring income, grants and other	7.263	7.263	7.263	7.263	29.052
Cost of sales	(578.251)	(583.332)	(613.439)	(632.254)	(2.407.276)
Online and third-party customer acquisition costs	(32.835)	(34.295)	(37.873)	(39.033)	(144.035)
Datacenters and connectivity	(255.514)	(261.414)	(275.214)	(282.814)	(1.074.957)
Other supplies	(289.902)	(287.623)	(300.352)	(3 10.407)	(1.188.284)
Personnel expenses	(945.281)	(981.297)	(971.209)	(976.743)	(3.874.531)
Salaries and wages	(786.628)	(815.189)	(806.836)	(810.649)	(3.219.302)
Social security costs	(158.653)	(166.108)	(164.374)	(166.094)	(655.229)
Other operating expenses	(485.702)	(508.661)	(480.818)	(527.430)	(2.002.611)
External services	(448.750)	(470.654)	(440.928)	(486.194)	(1.846.527)
Professional services and other	(273.249)	(273.567)	(275.620)	(276.211)	(1.098.646)
Marketing and publicity	(64.001)	(88.058)	(53.827)	(97.415)	(303.301)
International expenses, except marketing	(111.501)	(109.029)	(111.481)	(112.568)	(444.579)
Losses, impairment and changes in trade provisions	(36.952)	(38.006)	(39.890)	(41.236)	(156.084)
Other income and expenses	-	-	-	-	-
EBITDA	500.649	551.065	729.106	771.723	2.552.544
EBITDA margin, %	20,5%	21,5%	26,7%	27,2%	24,1%
Gross Margin	1.863.134	1.974.524	2.117.134	2.207.897	8.162.690
Gross Margin %	76,3%	77,2 %	77,5%	77,7%	77,2 %

FY 2019 Guidance Update

- The Company believes that gross revenues will be in line with budget, given traditional renewal of contracts with annual prepayments in the fourth quarter. Net revenues are expected to be slightly lower than budgeted, at about "€10.2M (3.5% below budget)
- Accounting EBITDA is also forecasted to be a bit below budget given the M&A related costs and increased stock option costs, and the Company expects accounting EBITDA of ~€2.4M for 2019.
 Recurring EBITDA (excl. M&A and stock options) is forecasted to reach ~€2.7M in 2019

Est. Net Revs. 2019 Growth

18%

Est. EBITDA 2019 Growth

50%





Market Milestones

- IPO four years ago, November 3rd 2015, at €3.25 per share, raising €4.12M
- Inorganic strategy starts in January 2018 and three companies acquired so far, adding €3.5M in revenues
- €2.5M convertible bonds issued on April 2018 to finance acquisitions, subscribed by investor Inveready
- Share price doubled since IPO, although basically flat this year
- Quarterly proforma revenues (incl. AHP) up more than 3x since IPO (€0.93M net revs in Q3'15)



Q&A

9M 2019 Results Investors Presentation



gigas

Diego Cabezudo CEO

Thank you

Diego Cabezudo

diego.cabezudo@gigas.com

y @cabezudo

Gigas Investor Relations:

investor@gigas.com

